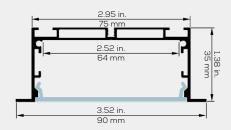


DIMENSIONS








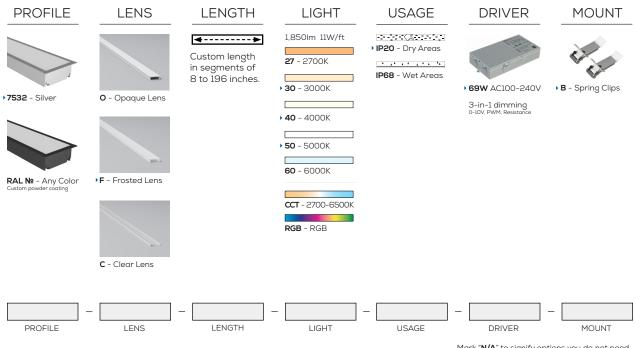
This light is ideal for embedding in ceilings or walls with easy-toinstall tension clips and a narrow trim to frame the lens face.

FEATURES

- Compatible with LED engines up to 64mm wide.
- The opaque lens provides uniform light without hot spots.
- Custom length by sections of 8 to 196 inches.
- Constructed from high-grade 6063-T5 aluminum alloy for heat dissipation.
- This optimal heat dissipation maximizes the lifespan of the LEDs.
- The PMMA lens has high transmittance and resistance to discoloration.
- Designed to meet North-American woodworking standards.



7532 PROFILE ORDERING SHEET



Mark " $\mathbf{N/A}$ " to signify options you do not need.

ITEM CODES

12653 - 69W Driver



						Dro	3147.17	our c	droar	n fiv	turo	holo	w ar	nd lo	tuci	mak	o it o	roa	li+v,				
Draw your dream fixture below and let us make it a reality.																							